
Selling a Home







TABLE OF CONTENTS



- 3 USING A WINDERMERE AGENT TO SELL YOUR HOME
- 4 PREPARING YOUR HOUSE FOR SALE
- 7 SHOWING YOUR HOME
- 7 PURCHASE AND SALE AGREEMENT
- 8 IT'S MORE COMPLICATED THAN JUST FINDING A BUYER
- 9 HOME INSPECTIONS
- 10 WORKSHEET: CALCULATING YOUR NET PROCEEDS
- 11 SETTLEMENT—WHO PAYS WHAT
- 12 MOVING TIPS
- 13 PACKING TIPS
- 14 GLOSSARY



USING A WINDERMERE AGENT TO SELL YOUR HOME



Your home may be your single biggest investment and one of the largest financial transactions you'll ever make. So when you sell, you want to get the best price and the most favorable terms. But there's much more to marketing a home than placing a classified ad in the newspaper and anchoring a "For Sale" sign in the front yard. There are many marketing options, legalities and details that go into the sale, from the time you set the price to the final closing.

The best way to make sure you sell your home for the best price, and in the shortest amount of time, is to work with a full-service professional Windermere agent. I'm educated in every aspect of the transaction, from writing an offer to negotiating the price, to arranging financing and following the transaction through to escrow.

AS YOUR WINDERMERE AGENT—

- * I know the market and will help you set the right price.
- * I also know what buyers are looking for and the financial incentives that will encourage them to buy.
- * I am a member of the Multiple Listing Service (MLS), a service that enables me to provide detailed information about your home to the thousands of other agents assisting buyers.
- * In addition to the MLS, I interact with other agents on a daily basis. We trade information about new properties and match eager buyers with the right homes.
- * I have access to several advertising opportunities—both in print and online—that will raise interest in your home.
- * I will maximize our exclusive online listing enhancement tools, such as Photo Gallery, to create an online presence on Windermere.com that will attract attention to your home.
- * Windermere's nationwide referral system provides me access to the large number of people who relocate each year, increasing the pool of qualified buyers for your home.
- * I can quickly separate the qualified buyers from the rest of the pack. This saves you time, because your home is only being shown to serious buyers.



PREPARING YOUR HOUSE FOR SALE

A clean, neat home in need of few or no repairs will sell faster, and at a higher price, than one that is showing wear and tear. To give your home its best possible presentation, perform a mini-makeover or have your home professionally staged before it's shown to potential buyers. As your Windermere agent, I can do a final walk-through with you to make sure no details have been overlooked. Here's a list of tips that will help you make your home more attractive. Some of the items below will be part of a buyer's inspection and may need to be repaired or replaced as part of the transaction. I will discuss these important items with you to help make a well-informed decision.

REPAIR AND CLEANING CHECKLIST



EXTERIOR:

- Remove peeling and chipped paint; replace with a fresh coat.
- Clear gutters and downspouts.
- Make sure there is good exterior lighting and all walkway lights and front-door lanterns work.
- · Remove any moss from the roof.

YARD:

- Mow and trim grass; re-seed and fertilize where necessary.
- Prune all overgrown trees and shrubs.
- Remove or replace dead or diseased plants, shrubs and trees.
- Clean grease and oil stains from driveway.
- Weed flower beds.

DECKS/PATIOS:

- · Paint or stain worn areas in wood decks.
- Remove grass growing in concrete cracks; sweep off debris from shrubs and trees.
- Clean all deck rails and make sure they're secure; replace missing slats or posts.

FRONT DOOR:

- · Polish the hardware on the door until it shines.
- · Add a fresh coat of paint to get rid of nicks.
- Clean the glass on the storm door; make certain the screen is secure.
- Make sure the doorbell operates properly and there are no squeaks when the door opens and closes.



REPAIR AND CLEANING CHECKLIST



WINDOWS:

- Clean all windows—inside and out.
- If needed, add a fresh coat of paint to the window trims and sills.
- Make sure all windows open and close easily.
- Replace cracked windowpanes and those with broken seals.
- Make sure window screens are secure; replace any screens with holes or tears.

ENTRY:

- Clean entryway floors and area rugs.
- Downsize clutter in entry closet to give the appearance of spaciousness.
- Double-check entry lighting to make sure it works.

LIVING ROOM/DINING ROOM/FAMILY ROOM:

- Give the room a fresh coat of paint if necessary.
- · Repair cracks and holes in ceiling and walls.
- Make sure all wallpaper is secure.
- Repaint any woodwork that is worn or chipped.
- Clean draperies and blinds; open them to maximize light.
- Make sure draperies and blinds open and close.
- · Wash windows.
- Steam-clean carpets. Clean rugs and wood flooring, and remove any stains or odors.
- Position the furniture to showcase the size and space of the room.
- Remove and replace any attached items, such as chandeliers and draperies, that you wish to move with you.
- Put away toys and hobby supplies; remove extra magazines and books from tables.

KITCHEN:

- Make sure countertops and sinks are clean and stain-free.
- Fix dripping faucets.
- Organize pantry and cupboards so they appear clean, neat and spacious.
- Make sure the refrigerator and freezer are defrosted and free of odors.
- · Clean the oven and cook-top thoroughly.



REPAIR AND CLEANING CHECKLIST



BATHROOMS:

- Make sure sinks, tubs, showers and countertops are clean and free of stains.
- Repair any leaky faucets.
- · Remove grout and soap stains from tile.
- · Replace any missing or cracked tiles or grout.
- · Make sure all joints are caulked.
- Make sure all fixtures, including heat lamps and exhaust fans, are operating.
- Install a new shower curtain.
- Store all supplies, such as toilet paper, shampoo bottles and cleansers.

BEDROOMS:

- Repair cracks in ceiling and walls.
- · Apply a fresh coat of paint if necessary.
- Make sure wallpaper is secure.
- Clean draperies and blinds; open them to maximize light.
- Put away toys, clothes.
- Neatly make up the beds.

BASEMENT:

- Check for water penetration or dampness; call for professional repairs if necessary.
- Get rid of musty odors.
- Clean furnace and drains.
- Make sure light fixtures work.
- Arrange storage area in a neat and organized manner.
- Sweep floor.
- · Make sure stairway handrail is secure.

TIDY EXTRAS:

- · Plant flowers to brighten a walkway and enrich the entry.
- Remove any indoor houseplants that are brown or losing their leaves.
- Remove all "fixer" cars, campers and boats from the property.
- Discard the clutter of magazines on the coffee and end tables.
- · Hide or get rid of worn-out throw pillows.
- Replace shower curtains and invest in a matching set of towels in the bathroom.
- At night, turn on porch light and outdoor lighting. Buyers often drive by homes they are considering at various times of day.



SHOWING YOUR HOME



Once your home is ready to show, as your Windermere agent, I will begin marketing it to potential buyers and other sales associates. If possible, leave the home when buyers are present so they feel comfortable asking their agent candid questions. Other helpful tips include:

- Remove pets. Take them with you or keep them penned in the yard or garage.
- · Open shades and curtains to let in light.
- Turn on enough lights so the home is well-lit.
- Remove clutter from tables and bookshelves. Neatness makes rooms seem larger.
- Put away items in the yard such as garden tools, bicycles and toys.
- Light a fire in the fireplace to create a cozy atmosphere.
- Grind up part of a lemon in the disposal to add a fresh smell to the kitchen.
- Keep radios and TVs off, or on low volume.
- Keep money and other valuables, as well as prescription drugs, out of sight.

PURCHASE AND SALE AGREEMENT



Once you've found the home you want to buy, together we'll complete a purchase and sale agreement. This is the contract in which you and the seller outline the details of the property transfer. The purchase and sale agreement usually consists of the following:

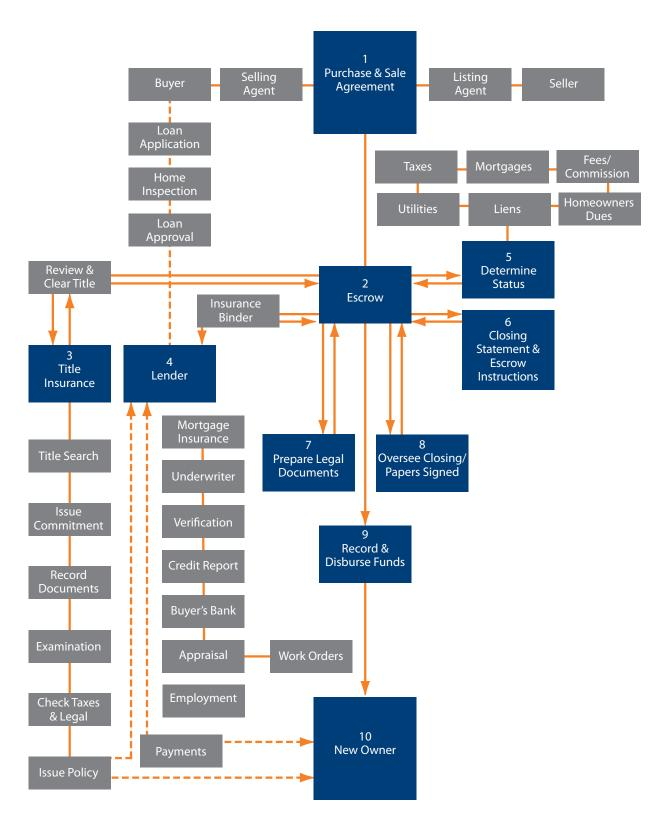
- Earnest money receipt
- Financing addendum
- Inspection addendum
- * Conditions/disclosure addendum
- * Contingency addendum—when appropriate
- * Addendum outlining special conditions
- * Lead-based paint notification—when appropriate

In selected areas, the following forms will also be part of your agreement:

- * Agency disclosure
- Property disclosure form completed by the property seller



IT'S MORE COMPLICATED THAN JUST FINDING A BUYER





HOME INSPECTIONS



Once a buyer has decided to make an offer on your home, it will usually be contingent upon a professional inspection of the entire property—including improvements. The home inspector looks beyond the cosmetics to make sure that the home's general systems operate properly. The inspector will also look for large repairs that are needed and report on the condition of the home.

The standard home inspector's report will review the conditions of the home's heating and cooling systems; interior plumbing and electrical systems; the roof, attic and visible insulation; walls, ceilings, floors, windows and doors; foundation, basement and visible structure. The inspector will also look for cracks in cement walls, water stains that indicate leakage and any indication of wood rot.

A home inspection also points out the positive aspects of a home, as well as the maintenance that will be necessary to keep it in good shape.

As the seller, you can also elect to hire an inspector to evaluate your home prior to putting it on the market. Many times an inspector can point out major or minor issues with your home that you may be unaware of and that may affect its value.

As your Windermere agent, I'm familiar with home-inspection services and can provide you with a list of names from which to choose. Another good way to find a home inspector is to ask a friend, or perhaps a business acquaintance, who has had a home inspection and can recommend a home inspector they were satisfied with.

Remember, no home is perfect. If major problems are found, I will help you negotiate through the process.



WORKSHEET: CALCULATING YOUR NET PROCEEDS

ESTIMATED DISBURSEMENTS: (ADD ITEMS FOR TOTAL)

Your net proceeds, simply put, equal the sale price of your home minus any disbursements you make during the closing process. As your Windermere agent, I can help you determine the following costs.

Existing home loans	\$
Other liens	+ \$
Standard title insurance ¹	+ \$
State excise tax	+ \$
Loan discount	+ \$
Escrow	+ \$
Brokerage/service fees	+ \$
Proration of interest	+ \$
Recording	+ \$
Inspections (pest, roof, septic, etc.)	+ \$
Miscellaneous	+ \$
Total estimated disbursements	= \$
Sale price of home	\$
Estimated disbursements	- \$
Estimated net proceeds ²	= \$

¹ Many title companies will offer a discount to sellers who have a copy of the title report received when purchasing or refinancing a property. Let me know if you have a copy at the time of the listing, and I will request a discount.

² This figure is an estimate based on our experience and reflects current rates and charges. Actual proceeds will be calculated by the escrow officer and will vary according to the specifics of the final sales transaction.



SETTLEMENT—WHO PAYS WHAT



During the negotiation stage of the transaction, a mutually agreed-upon date for closing is determined. "Closing" is when you and the buyer sign all the paperwork and pay your share of the settlement fees, and the documents are recorded. Settlement obligations vary widely due to specific contract language, local laws and customs. Prior to closing, the closing agent (usually an escrow or title company or attorney) will complete a detailed settlement statement for both buyer and seller. As your Windermere agent, I can help you understand which of the following typical settlement fees apply to you.

THE SELLER WILL RECEIVE:

- Utility deposits held by gas, electric, cable, telephone and other companies
- Prorated portion of pre-paid property taxes
- * Prorated mortgage interest from payments made during the current month
- Fuel rebate for oil or propane remaining in storage tank
- Net proceeds after seller's share of expenses is paid


THE SELLER PAYS:

- * Brokerage commission (the sum or percentage of the sale price previously agreed upon by the seller and real estate agent)
- * One-half of escrow or legal fees paid to the attorney or escrow company for preparing the closing (In California, the party paying escrow fees varies from county to county)
- Document preparation fees
- Recording and notary fees
- Title search and title insurance (paid by either the seller or the buyer)
- Local transfer taxes, if any
- * State taxes, if any
- Repairs or inspections seller has agreed to pay for



MOVING TIPS

SIX TO EIGHT WEEKS BEFORE:



- Use up things that may be difficult to move, such as frozen food.
- Get estimates from professional movers or from truck rental companies if you are moving yourself.
- Once you've selected a mover, discuss insurance, packing, loading and delivery, and the claims procedure.
- Sort through your possessions. Decide what you want to keep, what you want to sell and what you wish to donate to charity.
- Record serial numbers on electronic equipment, take photos (or video) of all your belongings and create an inventory list.
- Change your utilities, including phone, power and water, from your old address to your new address.
- Obtain a change of address packet from the post office and send to creditors, magazine subscription offices and catalog vendors.
- Discuss tax-deductible moving expenses with your accountant and begin keeping accurate records.

TWO TO FOUR WEEKS BEFORE:

- If you're moving to a new community, contact the Chamber of Commerce and school district and request information about services.
- Make reservations with airlines, hotels and car rental agencies, if needed.
- If you are moving yourself, use your inventory list to determine how many boxes you will need.
- · Begin packing nonessential items.
- Arrange for storage, if needed.
- If you have items you don't want to pack and move, hold a yard sale.
- Get car license, registration and insurance in order.
- Transfer your bank accounts to new branch locations. Cancel any direct deposit or automatic payments from your accounts if changing banks.
- Make special arrangements to move pets, and consult your veterinarian about ways to make travel comfortable for them.
- Have your car checked and serviced for the trip.
- Collect items from safe-deposit box.

ONE WEEK BEFORE:


- Talk to your pharmacist about transferring important medical prescriptions.
- · Arrange for a babysitter on moving day.
- Return library books and DVDs.



TWO TO THREE DAYS PRIOR:

- · Defrost your refrigerator and freezer.
- · Have movers pack your belongings.
- Label each box with the contents and the room where you want it to be delivered.
- Arrange to have payment ready for moving company.
- Set aside legal documents and valuables that you do not want packed.
- Pack clothing and toiletries, along with extra clothes in case the moving company is delayed.
- Give your travel itinerary to a close friend or relative so they can reach you as needed.

MOVING DAY:



OLD HOME

- Pick up the truck as early as possible if you are moving yourself.
- Make a list of every item and box loaded on the truck.
- · Let the mover know how to reach you.
- Double-check closets, cupboards, attic, basement and garage for any leftbehind items.

NEW HOME

- Be on hand at the new home to answer questions and give instructions to the mover.
- Check off boxes and items as they come off the truck.
- · Install new locks.
- · Confirm that the utilities have been turned on and are ready for use.
- Unpack your "first day" box (see below for suggested contents).
- Unpack children's toys and find a safe place for them to play.
- Examine your goods for damage.

PACKING TIPS

ESSENTIAL PACKING MATERIALS:

- furniture pads
- handtruck or dolly
- · packing tape
- bubble wrap
- newspapers or packing paper
- scissors
- utility knife
- labels

- felt-tip markers
- cornstarch packing "peanuts"
- · plenty of boxes

HANDY ITEMS INCLUDE:

Pack a "first day" box with items you will need right away.

- scissors
- · utility knife
- · local phone book
- coffee cups
- teakettle

- instant coffee or tea, soft drinks
- pencil and paper
- soap
- bath towels
- trash bags

- · shelf liner
- paper plates
- snacks
- · toilet paper
- children's toys and books



GLOSSARY

ADJUSTABLE-RATE MORTGAGE (ARM) interest rates on this type of mortgage are periodically adjusted up or down depending on a specified financial index **AMORTIZATION** a method of equalizing the monthly mortgage payments over the life of the loan,

even though the proportion of principal to interest changes over time. In the early part of the loan, the principal repayment is very low, while the interest payment is very high. At the end of the loan, the relationship is reversed.

ANNUAL PERCENTAGE RATE the actual finance charge for a loan, including points and fees, in addition to the stated interest rate

> APPRAISAL an expert opinion of the value or worth of a property

ASSESSED VALUE the value placed on a property by a municipality for purposes of levying taxes. It may differ widely from appraised or market value

BALLOON PAYMENT a large principal payment due all at once at the end of some loan terms

> CAP a limit on how much the interest rate can change in an adjustable-rate mortgage

CERTIFICATE OF TITLE a document, signed by a title examiner, stating that a seller has an insurable title to the property

> CLOSING the deed to a property is legally transferred from seller to buyer, and documents

see "Settlement" or refer to "Settlement—who pays what" in this guide CLOSING COSTS

COMMISSION a fee (usually a percentage of the total transaction) paid to an agent or broker for

services performed

are recorded

COMPARATIVE MARKET ANALYSIS a survey of the attributes and selling process of comparable homes on the market (CMA)

or recently sold; used to help determine a correct pricing strategy for a seller's

property

CONTINGENCY a condition in a contract that must be met for the contract to be binding

CONTRACT a binding legal agreement between two or more parties that outlines the

conditions for the exchange of value (for example: money exchanged for title to

property)

DFFD a legal document that formally conveys ownership of a property from seller to buyer

DOWN PAYMENT a percentage of the purchase price that the buyer must pay in cash and may not

borrow from the lender

EOUITY the value of the property actually owned by the homeowner: purchase price, plus

appreciation, plus improvements, less mortgages and liens

FSCROW a fund or account held by a third-party custodian until conditions of a contract

are met



FIXED-RATE MORTGAGE interest rates on this type of mortgage remain the same over the life of the loan.

Compare to "adjustable-rate mortgage"

FIXTURE a recognizable entity (such as a kitchen cabinet, drape or light fixture) that is

permanently attached to a property and belongs to the property when it is sold

HAZARD INSURANCE compensates for property damage from specified hazards such as fire and wind

INTEREST the cost of borrowing money, usually expressed as a percentage rate

LIEN a security claim on a property until a debt is satisfied

LISTING CONTRACT an agreement whereby an owner engages a real estate company for a specified

period of time to sell a property, for which, upon the sale, the agent receives a

commission

MARKET PRICE the actual price at which a property sold

MARKET VALUE the price that is established by present economic conditions, location and

general trends

MORTGAGE security claim by a lender against a property until the debt is paid

MULTIPLE LISTING SERVICE (MLS) a system that provides to its members detailed information about properties for sale

ORIGINATION FEE an application fee(s) for processing a proposed mortgage loan

PITI principal, interest, taxes and insurance, forming the basis for monthly

mortgage payments

POINT one percent of the loan principal. It's charged in addition to interest and fees

PREPAYMENT PENALTY a fee paid by a borrower who pays off the loan before it is due

PRINCIPAL one of the parties to a contract; or the amount of money borrowed, for which

interest is charged

PRORATE divide or assess proportionately

PURCHASE & SALE AGREEMENT a contract between buyer and seller that outlines the details of the property

transfer; or refer to "Purchase and sale agreement" in this guide

SETTLEMENT all financial transactions required to make the contract final.

See "Settlement—who pays what" in this guide

TITLE a document that indicates ownership of a specific property

TITLE SEARCH detailed examination of the entire document history of a property title to make

sure there are no legal encumbrances



Windermere offers you an unsurpassed full-service network to help you reach your real estate goals. Our associates are up-to-date on the latest market trends, thanks to Windermere's nationally renowned education program.

Windermere prides itself on being an industry leader with innovative marketing programs. Our sales associates are knowledgeable about diverse marketing approaches, to help them effectively meet the needs of both buyers and sellers.

If you would like more information about Windermere or any of its programs, please ask your Windermere sales associate or visit our website at Windermere.com.